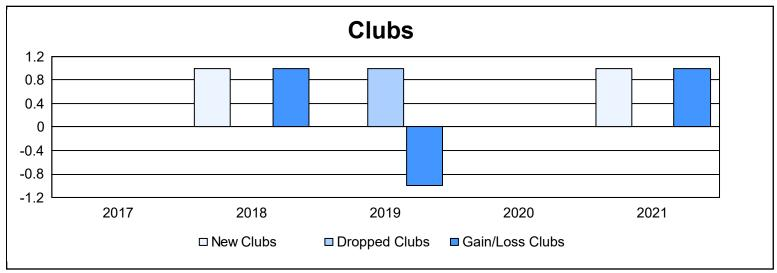
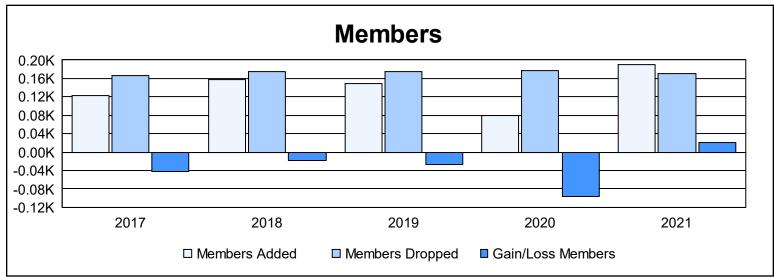
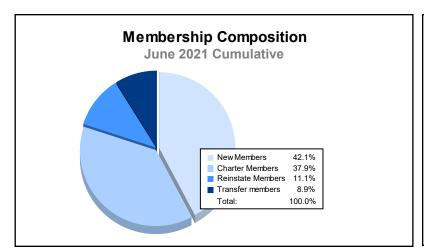
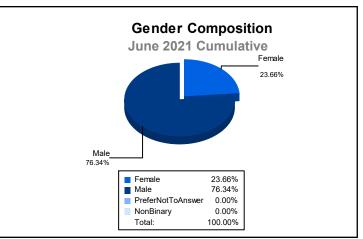
District 103SE As of June 2021 Cumulative

Year	New Clubs	Dropped Clubs	Gain/ Loss Clubs	New Members	Charter Members	Reinstate Members	Transfer Members	Total Member Added	Total Members Dropped	Gain/ Loss Members
2016-2017	0	0	0	98	1	8	16	123	166	-43
2017-2018	1	0	1	108	22	5	22	157	175	-18
2018-2019	0	1	-1	120	0	10	18	148	176	-28
2019-2020	0	0	0	57	0	5	18	80	177	-97
2020-2021	1	0	1	80	72	21	17	190	170	20
Average	0	0	0	93	19	10	18	140	173	-33









MBR0065 Page 2 of 2 11/15/2021 2:31:32AM